







1. Print this page & Place your hand on the sizing chart.
2. Identify which size your mid-finger lands upon. This is your "hand length".
3. Measure the girth around your knuckles in inches. This is your "hand width" glove size and corresponds to the numbers to the right of the size letters.
4. In most cases the two measurements will be identical. In the case that they are not, go with the larger of the two sizes. Keep in mind that in order to fit the hands perfectly if you are just slightly over a given size, it's best to get the bigger one.

Size Specification			
Size of Chain mail glove	Color Code	Traditional Size (Girth of the palm)	Traditional Size (Length of the palm)
XXS	 Brown	5-5.5 inch	188mm
XS	 Green	6-6.5 inch	200mm
S	 White	7-7.5 inch	212mm
M	 Red	8-8.5 inch	225mm
L	 Blue	9-9.5 inch	237mm
XL	 Orange	10-10.5 inch	250mm